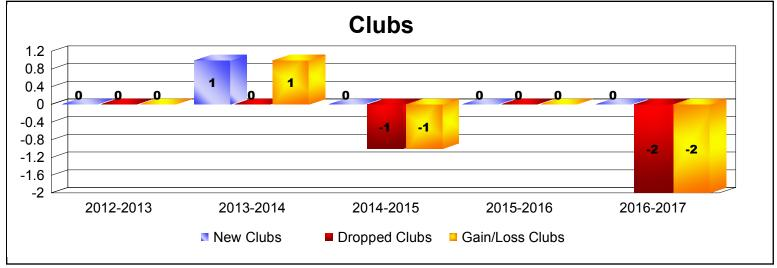
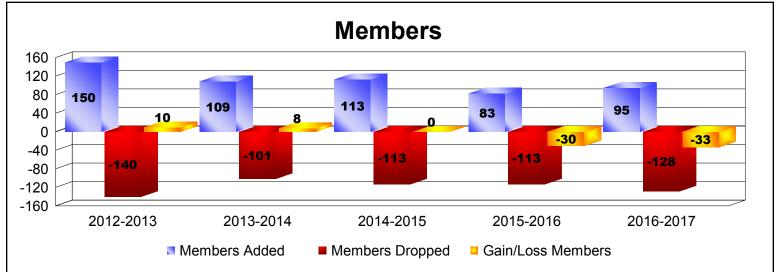
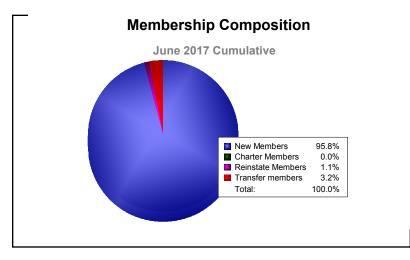
District 104 J

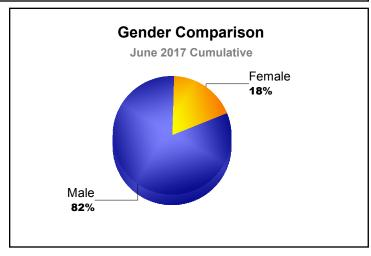
As of June 2017 Cumulative

Year	New Clubs	Dropped Clubs	Gain/ Loss Clubs	New Members	Charter Members	Reinstate Members	Transfer Members	Total Member Added	Total Members Dropped	Gain/ Loss Members
2012-2013	0	0	0	141	0	3	6	150	-140	10
2013-2014	1	0	1	82	22	1	4	109	-101	8
2014-2015	0	-1	-1	104	2	0	7	113	-113	0
2015-2016	0	0	0	81	0	0	2	83	-113	-30
2016-2017	0	-2	-2	91	0	1	3	95	-128	-33
Average	0	-1	0	100	5	1	4	110	-119	-9









MBR0065 Page 1 of 1 7/21/2017 12:49:24PM